


LED-Strip C25 MK2.6

Product Sheet



Introduction

FEATURES

- Generation 3 compatible
- Automatic Addressing System (Smart Link) – no addressing at the board
- Compatible with other series from Schnick-Schnack-Systems
- Free patch, color change and scroll text control software
- · Made in Germany
- · Premium quality LEDs
- Individual color calibration of fitted LEDs
- · Subsequent calibration possible
- Optimum RGB color mixing in an SMD-component (no colored shadows)
- Wider 115° beam angle
- · camera friendly dimmable
- Equal brightness despite different supply-line lengths due to integrated switching regulator
- Enough "headroom" for longer durability
- Direct control with DMX 512-A
- Direct connection to 24V DC
- · Pliable, fiberglass reinforced board
- · Minimal surface temperature
- Higher contrast due to black lacquered board
- · Versatile mounting options

Use

The Product C-Series LED Strips are equipped with high quality and efficient RGB LEDs. Each LED can be individually controlled and are therefore the ideal LED light source for all uses when edges, surfaces or decorative elements are going to be illuminated with video effects. Whether used for backlighting or as a display, the C-Series LED Strips bring color and movement to walls, floors, counters, light boxes or architectural features enabling the most flexible forms of displays.

Technology

The C25 MK2.6 LED Strips are 250mm long and are equipped with 10 LEDs in a grid layout at intervals of 25mm. Each LED can be individually color calibrated and colors that are critical for RGB-Systems, like white and pastel shades, can be controlled more precisely. The color effect of the LED Strips is more natural and, unlike with the group controlled RGB systems, shading and color variation are possible within a line. The power supplies are actively controlled on the board so any color shift as a result of different cable lengths is avoided. Due to the arrangement of the LEDs there is no color shift in the horizontal viewing angle when mounted vertically. What's more, LEDs in the C-Series LED Strip are dimmable and therefore more camera-friendly. A DMX converter integrated into the board simplifies the cabling and enables a quick system start-up. And, thanks to our Smart Link Technology elaborate addressing of the Strips is eliminated.

The C25 MK2.6 LED Strips belong to Generation 3 and in addition to DMX, can also read the Dynamic-Pixel-Bus protocol (DPB). By using the DPB, more LED Strips per output of a system power supply are available – up to 3,072 channels. A variable transmission rate enables the best, customized balance of channel count, frame and error rate. When video signals are used, a system-wide synchronization – System Wide Sync – prevents image distortion. The system speed can therefore easily reach the 60fps update rate and switching between DMX and DPB is possible at all times.

The firmware can be upgraded from one central point via the network with the System Power Supply 4E, which also means that future standards or additional developments can be supported. Each Strip sends status information such as temperature, data error rate, input voltage or LED defects back to the control system and therefore enabling a problem-free remote diagnosis.

When using diffusers, the distance needed to create a homogeneous surface depends on the material. There should be at least 3.5cm from the topside of the LED to the diffuser. The LEDs are mounted with board holders.

Control

Power is drawn from the System Power Supply 4E, the DPB Pixel-Router or the Sys One – for smaller installations also via an appropriate power supply. Pixel-accurate control of the C-Series LED Strips can be achieved with lighting boards, media servers or with our Pixel-Gate video converter via the Ethernet interface of the System Power Supply 4E.

Mechanical data

Features	LED-Strip C25-250 MK2.6	
Length	250mm	
LED-Pitch	25mm	
Number of RGB LEDs	10	
Pin connection and -colour	System connector red	
Safety class	IP00	
Weight	19,7g	

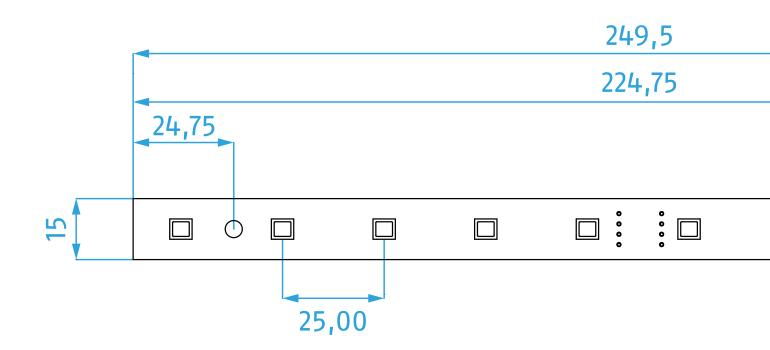


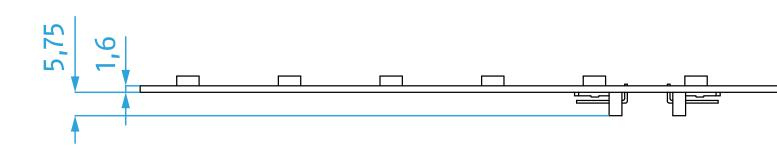
LED-Strip C25-250 MK2.6 (front view)



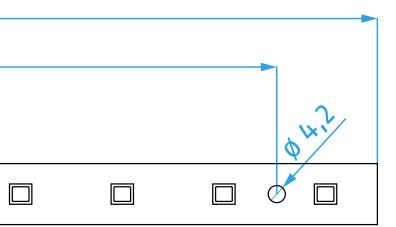
LED-Strip C25-250 MK2.6 (rear view)

CAD drawing*





^{*} without scale / all units in mm



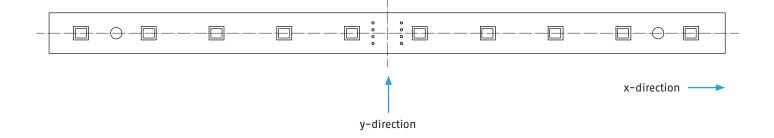
Optical data

Features	LED-Strip C25-250 MK2.6
Colour	RGB
Emission angle	115°
Lighting current	90lm*
Light intensity	25cd*

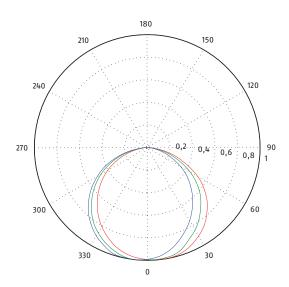
Distance/Lux table

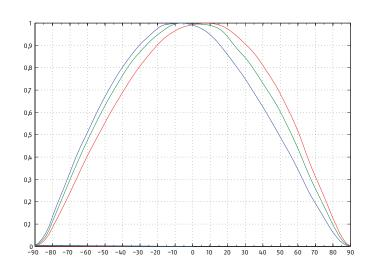
Distance	Lux
0,5m	100lx*
1m	25 x*
2m	6,251x*

^{*} The data provided are measured values. As these values are subject to fluctuations, the actual values of the delivered LEDs may deviate from them. The photometric values apply to full white with RGB = 255.

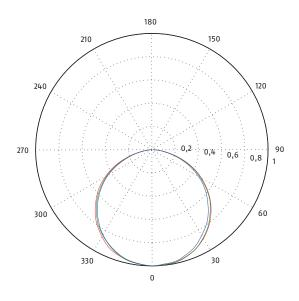


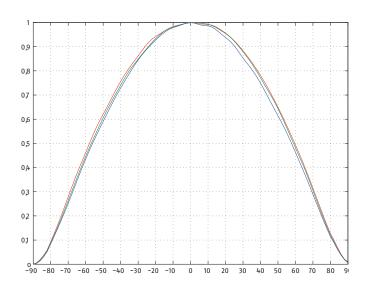
Light distribution curves, x-direction



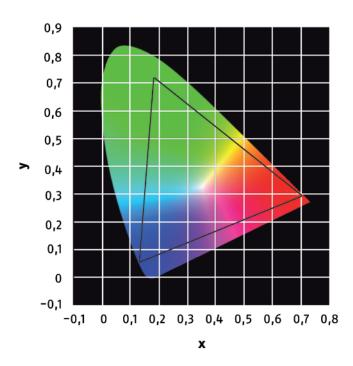


Light distribution curves, y-direction

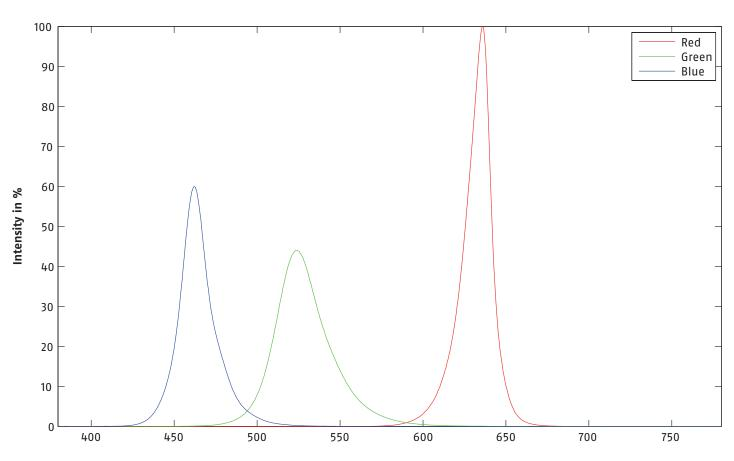




Gamut diagram

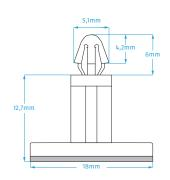


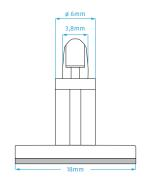
Spectral distribution

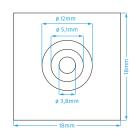


Mounting





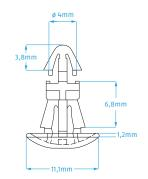


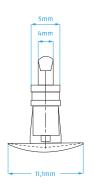


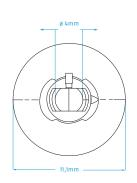
Description Item number

PCB holder 12mm, self-adhesive version 802.0002





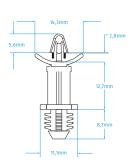


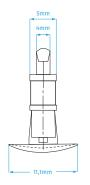


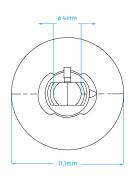
DescriptionItem numberDrill holeMaterial thicknessPCB holder 6mm, plug-in version (for plates)802.00035,4mm1,5-1,6mm





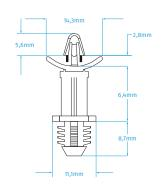


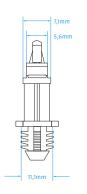


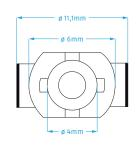


Description	Item number	Drill hole	Material thickness
PCB holder 12mm, plug-in version (for plates)	802.0004	5,4mm	1,5-1,6mm



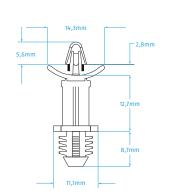


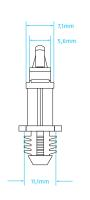


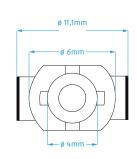


Description	Item number	Drill hole	Material thickness
PCB holder 6mm, drill version (for wood or plastic)	802.0006	7,9mm	minimum 6,4mm



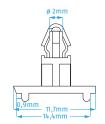


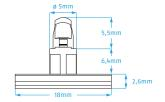


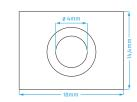


Description	Item number	Drill hole	Material thickness
PCB holder 12mm, drill version (for wood or plastic)	802.0007	7,9mm	minimum 6,4mm










Description	Item number
PCB holder 6mm, plug-in version (for click-profile)	802.0009

802.0039

Accessoires

Cylindrical profiles

Bracket for cylindrical profile (black)



Cylindrical profiles	Item number
Cylindrical profile, 2m, ø 25mm, aluminium anodised	804.2504
Cylindrical profile, 2m, ø 25mm, white	804.2505
Cylindrical profile, 2m, ø 25mm, black	804.2506
Bracket	ltem number
Bracket for cylindrical profile (white)	802.0037
Bracket for cylindrical profile (transparent)	802.0038

Covering	Item number
Covering for cylindrical profile 2m, transparent	804.2594

Head ends	Item number
Head end aluminium natural, lasered, 2mm thin, including screws	804.2520
Head end aluminium, rotated, anodised, 12mm width, including screws	804.2541
Head end aluminium, rotated, anodised, 12mm width, with cable outlet, including screws	804.2551
Head end white, lasered, 2mm thin, including screws	804.2522
Head end white, rotated, 12mm width, including screws	804.2542
Head end white, rotated, 12mm width, with cable outlet, including screws	804.2552
Head end black, lasered, 2mm thin, including screws	804.2523
Head end black, rotated, 12mm width, including screws	804.2543
Head end black, rotated, 12mm width, with cable outlet, including screws	804.2553

Rectangular profiles

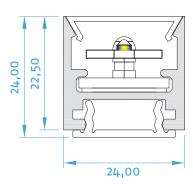


Rectangular profiles	Item number
Rectangular profile, 2m, 24mm×30mm (W×H), aluminium anodised	804.2401
Rectangular profile, 2m, 24mm×30mm, aluminium anodised, in pack of ten	804.2411
Rectangular profile, 2m, 24mm×30mm (W×H), white	804.2402
Rectangular profile, 2m, 24mm×30mm (W×H), white, in pack of ten	804.2412
Rectangular profile, 2m, 24mm×30mm (W×H), black	804.2403
Rectangular profile, 2m, 24mm×30mm (W×H), black, in pack of ten	804.2413
Brackets	Item number
Bracket for rectangular profile, 2m, plastic, black	802.0040
Bracket for rectangular profile, 2m, plastic, black, in pack of ten	802.0041
Click profile	Item number
Click eachfile for rectangular profile, 2m, transparent	804.2492
Click eachfile for rectangular profile, 2m, in pack of ten	804.2493
Head ends	Item number
Head end aluminium anodised, 6mm, including screws	804.2431
Head end aluminium anodised, 12mm, including screws	804.2441
Head end white, lacquered, 6mm, including screws	804.2432
Head end white, lacquered, 12mm, including screws	804.2442
Head end black, lacquered, 6mm, including screws	804.2433
Head end black, lacquered, 12mm, including screws	804.2443

Special lengths and colours available upon request. For special colours please provide relevant RAL-information.

Rental profile for LED-Strips C25-250 MK2





	Item number
Rental profile for LED-Strips C25-250 MK2, 2m, 24×23 mm (W×H) black, in pack of ten	804.2213
Click profile for aluminium rectangular profile, 2m (plastic), black, in pack of 50 (100m)	802.0140
Covering for aluminium rectangular profile, 2m (transparent), in pack of 50 (100m)	804.2494
PCB holder 6mm, plug-in version (for click-profile)	802.0009

Electrical data

Features	LED-Strip C25-250 MK2.6			
Voltage	24V			
Current (I _{max})	0,25A			

Pin Connection

Systemconnector red



Control options for LED-Strip C25 MK2.6

System Power Supply 4E

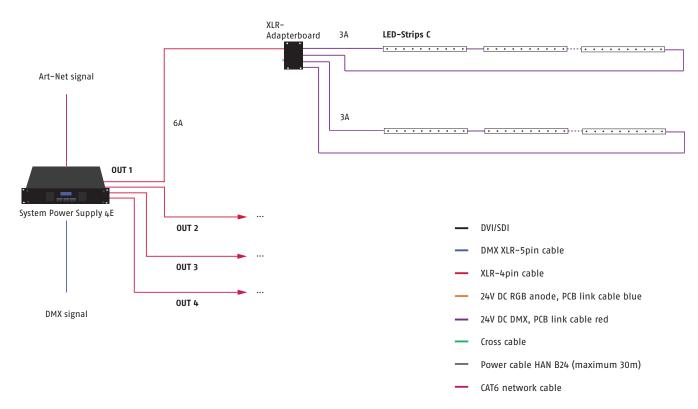




DMX 512*	DPB**

maximum 68 LED-Strips per controller maximum 17 LED-Strips per XLR output maximum 12 LED-Strips per system connector red maximum 96 LED-Strips per controller maximum 24 LED-Strips per XLR output maximum 12 LED-Strips per system connector red

Cabling example for System Power Supply 4E with LED-Strips C25 MK2.6



^{*}channel-restricted

^{**}current limited

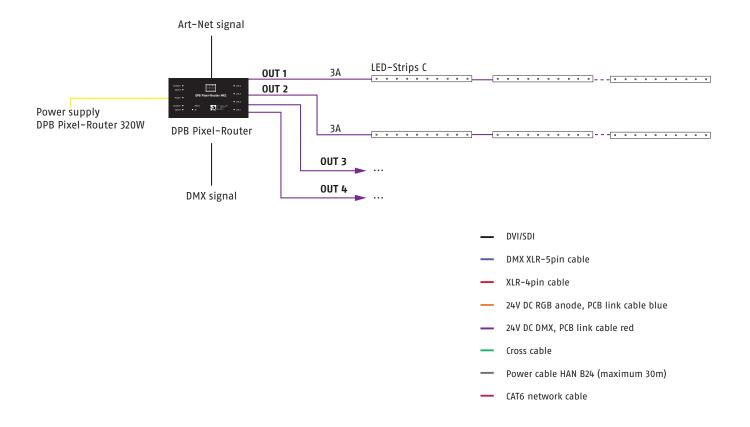
DPB Pixel-Router



DPB

maximum 48 LED-Strips per controller maximum 12 LED-Strips per output

Cabling example for DPB Pixel-Router with LED-Strips C25 MK2.6



Sys One

Specific feature: fanless operating

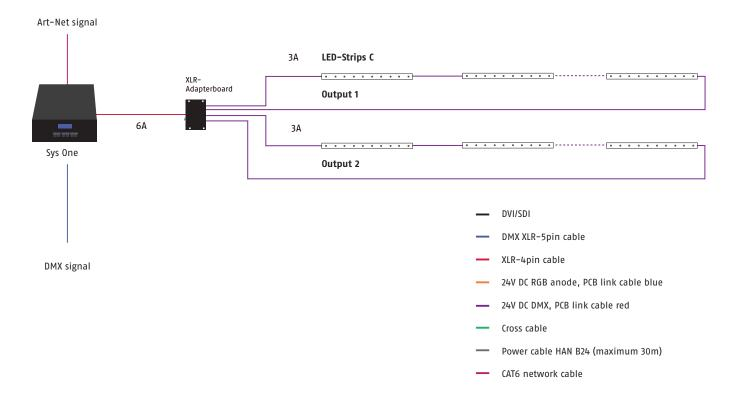




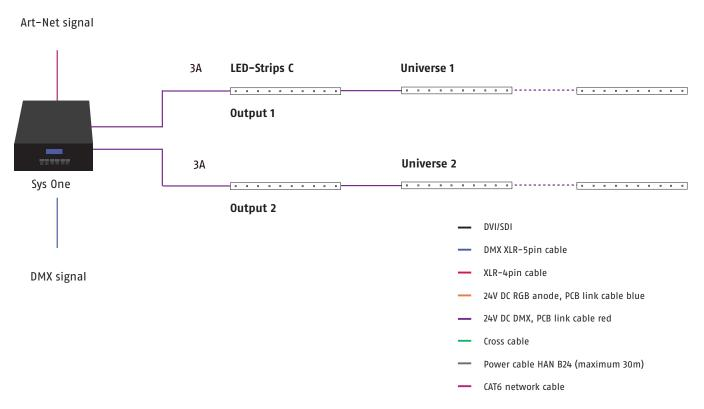
Power Data Out	DMX 512
Output XLR-4pin	maximum 17 LED-Strips per controller
Output system connector red (2 universes, wiring example page 17)	maximum 24 LED-Strips per controller
	maximum 12 LED-Strips per system connector red

Please note: connect only one output variable (XLR-4pin or Systemconnector red)!

Cabling example for Sys One (XLR-4pin connector) with LED-Strips C25 MK2.6



Cabling example for Sys One (System connector red) with LED-Strips C25 MK2.6



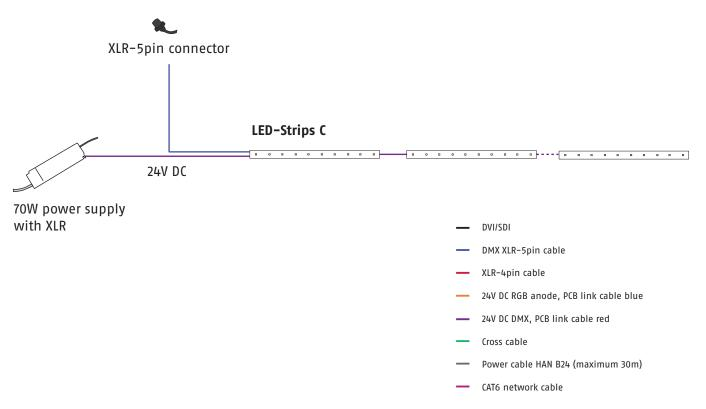
70W power supply with DMX



DMX 512*

maximum 12 LED-Strips per power supply

Cabling example for 70W power supply with DMX



Order numbers

	Colour	LED-Pitch	Length	Current (I _{max})	Channels	Connection	Item number
LED-Strip C25-250 MK2.6	RGB	12,5mm	250mm	0,25A	30	Systemconnector red	102.2526

	Operating voltage	Power (I _{max})	Channels	Input	Output	Item number
System Power Supply 4E	110-240V AC	4 × 6A*	4 × 3072 channels (DPB)	Ethercon RJ 45	4×XLR-4pin	203.0003
			4×512 channels (DMX)	XLR-5pol IN/Trough		
DPB Pixel-Router MK2	24V DC	4 × 3A	4×3072 channels	RJ 45	4 × System connector red	203.0021
DPB Pixel-Router POE MK2	24V DC	4 × 3A	4×3072 channels	RJ 45	4 × System connector red	203.0022
Sys One	110-240V AC	1×6A or	1×512** or	XLR-5pol IN/Trough	1×XLR-4pin	203.0007
		2 × 3A or	2×512**		2 × System connector red	
		2 × (3 × 1A)			2 × System connector blue	

^{*} Note: american version only 4 × 4A at 110V

ESD warning

Please be aware that electrostatic discharges can destroy LED boards, and our experience shows that this does happen. During assembly, we recommend wearing at least one antistatic wrist strap and avoiding static discharges – such as those that arise when removing protective film or dry cleaning acrylic glass, for example – near LEDs! Antistatic materials should be used when packaging the LED boards. Normal bubble wrap or other plastic bags are not suitable.

For reasons of safety and radio shielding, please only use systems we have approved to provide a power supply for our LED components. All technical information is based on the version at the time of printing.

We reserve the right to make technical specifications in terms of a product improvement without prior notice. Printing – even excerpts – requires the written consent of Schnick-Schnack-Systems GmbH.

^{**} depending on the output configuration

Why Schnick Schnack Systems?

As installation times become increasingly shorter the complexity of systems simultaneously increases as do the requirements of customers.

We are a supplier who delivers high-quality reliable systems – under tight deadline constraints that are not only quick to install but also simple to operate and service.

Schnick-Schnack-Systems GmbH

Mathias-Brüggen-Straße 79 50829 Cologne (Germany)

Phone +49 (0) 221/99 20 19 -0 Fax +49 (0) 221/16 85 09 -73

info@schnickschnacksystems.com www.schnickschnacksystems.com

© 2017 Schnick-Schnack-Systems GmbH

Version October 2017: All technical data and the weight and dimension information were carefully created – errors reserved. Any colour deviations are printing-related.

We reserve the right to make changes that serve further improvement.